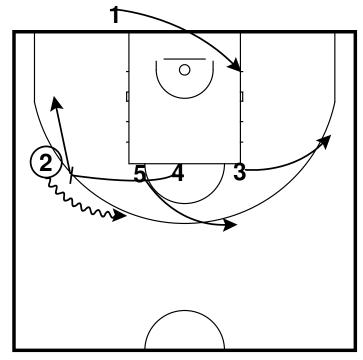
# Late Game Situations BLOB late on clock

4.Low Clock BLOB			48
	4.1	4 Man Pick N Pop Back-Screen	48
	4.2	5 Man Pick N Pop Back-Screen	50
	4.3	5 - 1 Handoff	52
	4.4	Baseline Slide	53
	4.5	Box Lob "L"	55
	4.6	Fist Lob	57
	4.7	Fist Special	58
	4.8	Fist Squeeze	59
	4.9	Quick Slip	60
	4.10	Spain - EOG BLOB Post Rip	61
	4.11	Stagger Loop	62
	4.12	UAB BLOB Elevator Box	64

4 Man Pick N Pop Back-Screen

2 cuts to the left wing and gets the pass from 1.

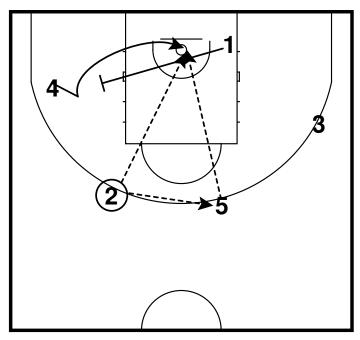
4 Man Pick N Pop Back-Screen



4 sprints out to set a ball-screen for 2.

<sup>4</sup> pops to the short corner.

4 Man Pick N Pop Back-Screen

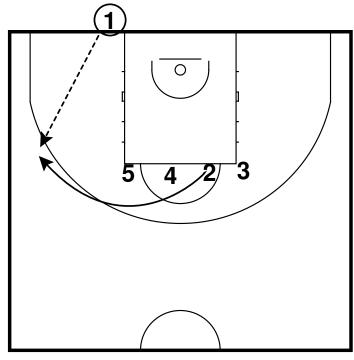


If the pass to 4 isn't there, 1 sets a back-screen for 4.

2 looks to pass to 4 or can pass to 5 first.

5 Man Pick N Pop Back-Screen

5 Man Pick N Pop Back-Screen

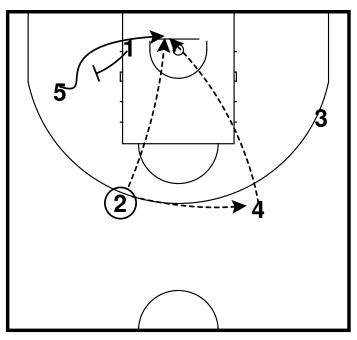


2 3

2 cuts to the left wing and gets the ball from 1.

 ${\bf 5}\,$  sets a side ball-screen for  ${\bf 2}\,$  then pops to the short corner.

5 Man Pick N Pop Back-Screen



If the pop isn't open, 1 sets a back-screen for 5.

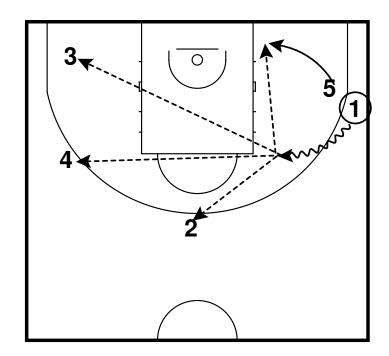
2 passes to 5 at the rim or can pass to 4 first.

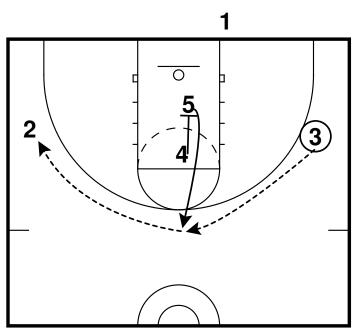
5-1 Handoff

5-1 Handoff

5-1 Handoff

5-1 Handoff





Baseline Slide

#### M2M BLOB

Start in box alignment with your wings the weak side, posts on the ball side. Your best passer should take the ball out.

4 and 5 set cross screens for 2 and 3.

2 curls baseline side and looks for a pass from 1 before relocating AROUND 4 to the weakside wing.

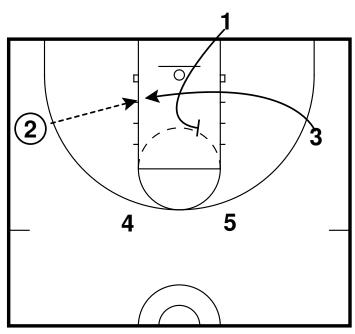
3 fakes as if she is taking the screen from 4, and then goes around the screen from 5, also.

1 passes the ball to 3, who is on the ball-side wing.

4 downscreens for 5 in the lane, 5 fills the top spot. 4 should flash for the ball if they switch this.

3 reverses the ball to 2 through 5.

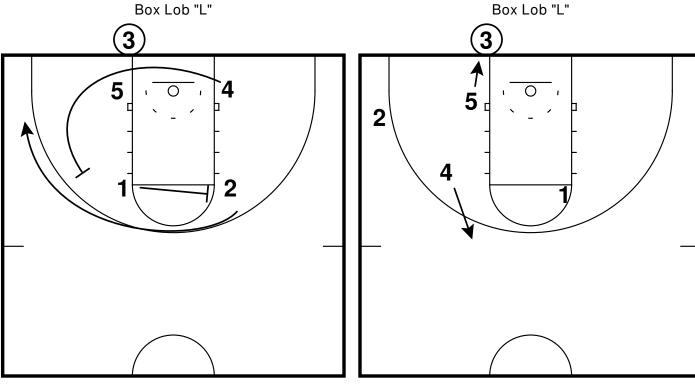
Baseline Slide



After the pass clears 5, 4 shifts up to the slot to get out of the way.

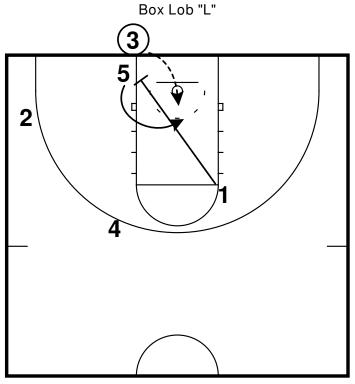
1 steps in and hunts a backscreen for 3 - really hunt and make contact on this screen!

2 passes to 3 for the layup.

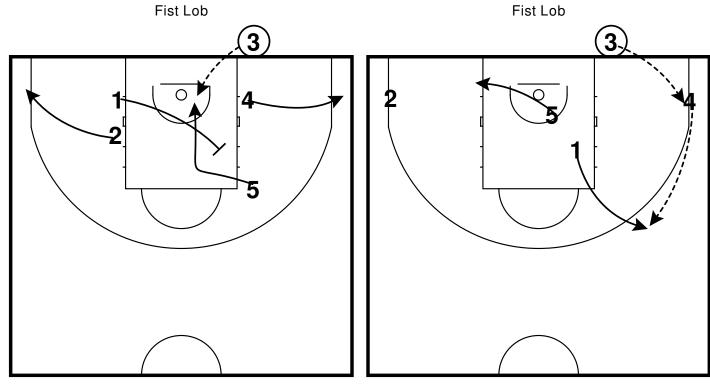


- $1\ screens\ across\ for\ 2$
- 4 loops under the 5 and screens for 2
- 2 runs the arc off of both screens

- $5\,$  digs defender down to the baseline pretending like she really wants the ball
- 4 pops out to the top of the key for a safety pass



- 1 sprints down to screen for 5
- 5 reverse rolls off the screen for the lob pass from 3

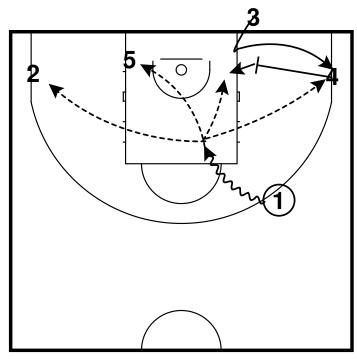


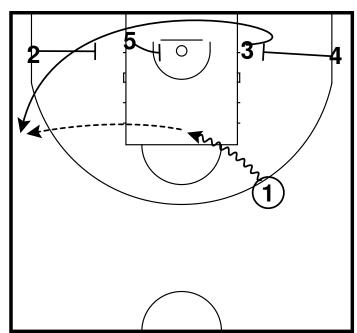
1 screens for 5 who cuts to the rim looking for a lob pass.

If the lob isn't there, 1 steps out to the wing.

3 passes to 4 who passes to 1.

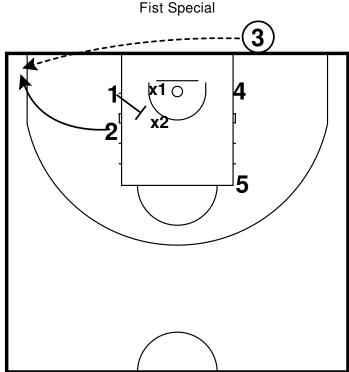
Fist Lob Fist Lob





- 1 drives middle looking to draw and kick.
- 4 screens down for 3 who cuts to the corner for a shot.

In the weakside option, 3 cuts off of a staggered screen from 5 and 2 to the left wing.

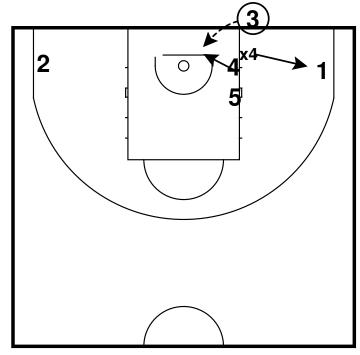


1 screens x 2 as 2 cuts to the corner for a shot.

If x 1 jumps the screen to the corner, 1 slips to the rim.

Fist Squeeze

Fist Squeeze



1 cuts to the opposite corner in between a screen from 4 and 5.  $\,$ 

If x 4 jumps the cut, 4 slips to the rim.

3 passes to 1.

Quick Slip

1

x4

x3

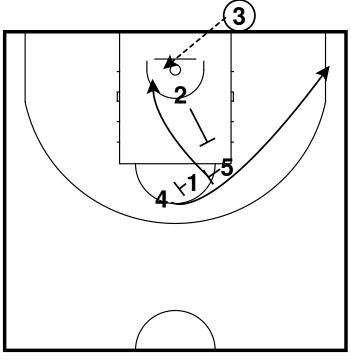
2

4 sets a screen for 3 at the left elbow.

5 clears out to the weak side corner.

If x 4 and x 3 attempt to switch the screen, 4 makes a quick slip to the rim.

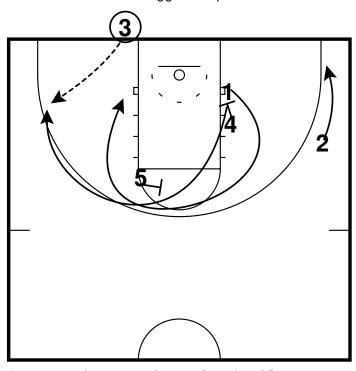
Spain - EOG BLOB Post Rip



1 & 5 screen for 4.

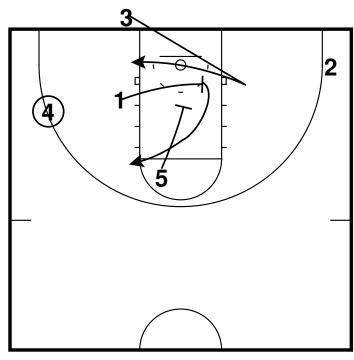
2 screens for 5 coming to the basket.

Stagger Loop



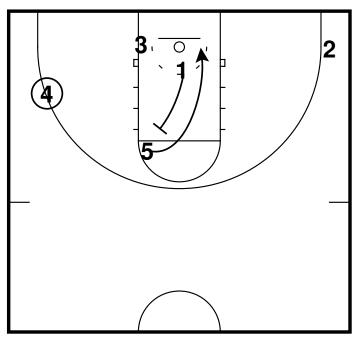
- 1 cuts around a staggered screen from 4 and 5.
- 4 follows 1 and cuts around 5 to the left wing.
- 3 looks to pass to 1 or 4.

Stagger Loop



- If 4 gets the ball, 1 sets a cross-screen for 3.
- 3 cuts to the block.
- 5 sets a down-screen for 1.

Stagger Loop



A counter option if for 1 to set a back-screen for 5.

UAB BLOB Elevator Box

1

3

4

3

5

2 sets an up-screen for 3.

- 2 slips between 4 and 5 to cut to the corner.
- 4 and 5 close the screen as 2 runs through.
- 1 passes to 2 for a 3-point shot.